

FREE FLOAT STEAM TRAP

MODEL SJH6 CAST STEEL

FREE FLOAT STEAM TRAP WITH THERMOSTATIC AIR VENTING

Features

Inline repairable multi-purpose steam trap with tight shut-off for use with heat exchangers, tank heaters, dryers and process equipment.

- Self-modulating free float provides continuous smooth, low velocity condensate discharge as process loads vary.
- 2. Constant water seal and unique three-point seating ensure perfect steam-tight seal, even under no-load conditions.
- 3. Automatic bimetal air vent for rapid start-up.
- 4. Precision-ground float with sphericity of 0.004 guarantees superior sealing.
- 5. Built-in screen with large surface area ensure trouble free operation.
- Rugged construction withstands superheat and water hammer.



Specifications

Model	SJH6N
Installation	Horizontal
Connection	Flanged
Size	DN 40
Orifice No.	5, 10, 14, 22, 32
Maximum Operating Pressure (barg) PMO	5, 10, 14, 22, 32
Maximum Differential Pressure (bar) ΔPMX	5, 10, 14, 22, 32
Maximum Operating Temperature (°C) TMO	400

PRESSURE SHELL DESIGN CONDITIONS (**NOT** OPERATING CONDITIONS): Maximum Allowable Pressure (barg) PMA: 400 Maximum Allowable Temperature (°C) TMA: 400

1 bar = 0.1 MPa

CAUTION

To avoid abnormal operation, accidents or serious injury, DO NOT use this product outside of the specification range. Local regulations may restrict the use of this product to below the conditions quoted.

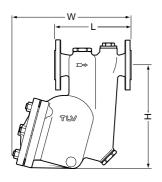
No.	Description	Material*	DIN	ASTM/AISI
1	Body	Cast Steel GS-C25	1.0619	A216 Gr. WCB
2	Cover	Cast Steel GS-C25	1.0619	A216 Gr. WCB
3	Float	Stainless Steel SUS316L	1.4404	AISI316L
4	Orifice	Stainless Steel SUS420F	1.4028	AISI420F
(5)	Orifice Gasket	Stainless Steel/Graphite SUS316L	1.4404	AISI316L
6	Orifice Plug Gasket	Soft Iron SUYP	1.1121	AISI1010
7	Orifice Plug	Cast Stainless Steel SCS13A	1.4312	A351 Gr. CF8
8	Cover Gasket	Stainless Steel/Graphite SUS316L	1.4404	AISI316L
9	Cover Bolt	Alloy Steel SNB7	1.7225	A193 Gr. B7
10	Cover Nut	Carbon Steel S45C	1.0503	AISI1045
11)	Screen Holder Gasket	Soft Iron SUYP	1.1121	AISI1010
12	Screen Holder	Cast Stainless Steel SCS13A	1.4312	A351 Gr. CF8
13	Screen	Stainless Steel SUS430	1.4016	AISI430
14)	Plug Cover Gasket	Soft Iron SUYP	1.1121	AISI1010
15	Plug Cover	Cast Stainless Steel A351 Gr. CF8	1.4312	A351 Gr. CF8
16	Plug	Stainless Steel SUS420F	1.4028	AISI420F
17	Guide	Stainless Steel SUS304	1.4301	AISI304
18	Air Vent Strip	Bimetal		_
19	Screw with Washer	Stainless Steel SUS304	1.4301	AISI304
20	Nameplate	Stainless Steel SUS304	1.4301	AISI304

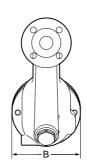
^{*} Equivalent Material

Consulting & Engineering Service

Dimensions

● SJH6N Flanged

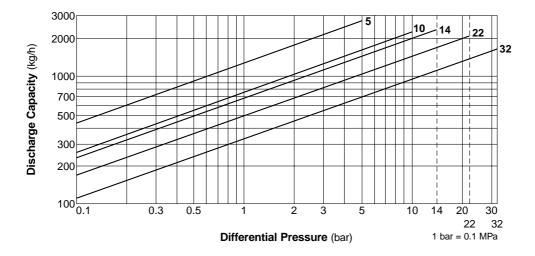




SJH6N	l Flanç	Flanged* (mm				
DN	L	W	Н	В	Weight (kg)	
40	230	322	268	180	28	

^{*} DIN 2501 PN 25/40

Discharge Capacity



- 1. Line numbers within the graph refer to orifice numbers.
- 2. Differential pressure is the difference between the inlet and outlet pressure of the trap.
- 3. Capacities are based on continuous discharge of condensate 6 °C below saturated steam temperature.
- 4. Recommended safety factor: at least 1.5.

DO NOT use traps under conditions that exceed maximum differential pressure, as condensate backup will occur!

Kakogawa, Japan

Manufacturer



